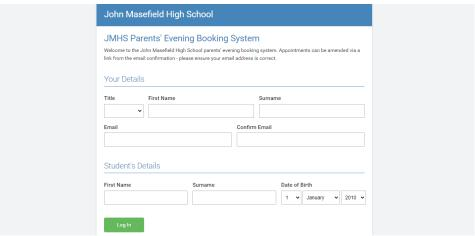
Parental Guide - How do I book slots for clubs through Schoolcloud?

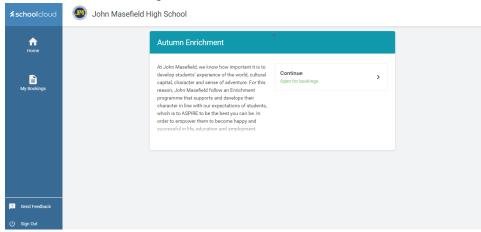
 Please click on this link – <u>John Masefield High School Schoolcloud</u> this will take you to The JMHS School - School Cloud system.

Please fill out your Title, First Name and Surname details on the page – initials are accepted.

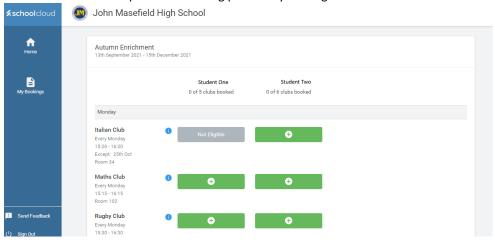
Your child's name and D.O.B must match to in order allow you to access the system.

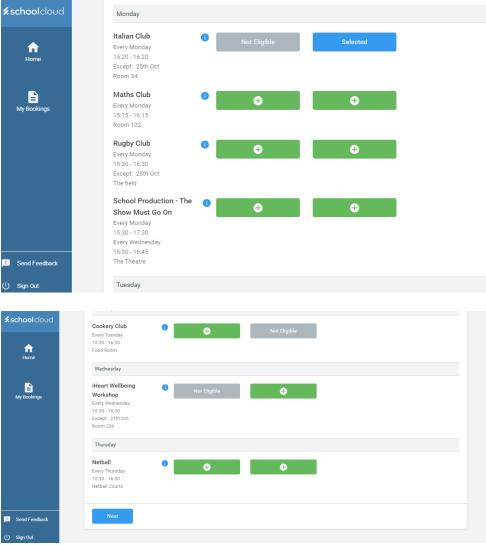


2) Continue to Autumn bookings, to reveal the list of club and activities for this term.

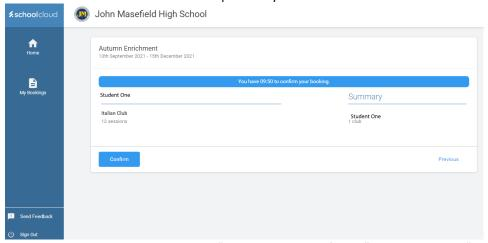


3) Each club will display information regarding the location. Select the club/clubs your child wishes to go to. If you are happy to go ahead with the booking, then simply click on the green plus button. Once you have highlighted the clubs/activities in green, School Cloud system will give you up to certain amount of time to complete the booking process by clicking on the Next button.

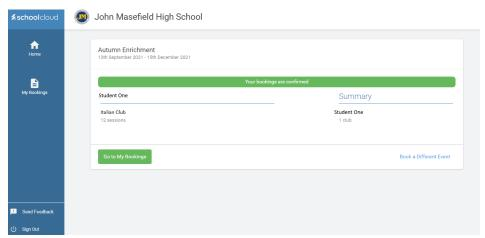




4) You will then see a summary page for the club you have chosen, if you are happy to go ahead please click on the Confirm button to finalise a place for your child.



5) You will then be taken to a page to say "Your booking is confirmed". You can click on "Go to My Bookings" button and you will see your confirmation.



6) This is what your booking confirmation will look like.

